

Waveguide to Coax Adapters

QWCA-112-NF-E WR-112 to N female, End launch

Features: * Low VSWR

- **Applications:**
- * Wireless
- * Transmitter * Laboratory Test
- * Radar

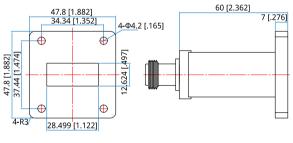
Electrical

Frequency: 6.57~9.99GHz VSWR: 1.2 max. 50Ω Impedance:

Mechanical

| Length: | 60mm |
|----------------|----------------|
| | 2.362in |
| RF Connectors: | N Female |
| Interface: | WR-112 |
| Flange: | FBP84 or FDP84 |
| Material: | Aluminium |

Outline Drawings



Outline A

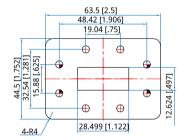
Unit: mm [in] Tolerance: ±0.2mm [±0.008in]

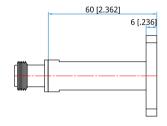
QWCA-112-NF-E-D - Outline B

QWCA-112-NF-E-B - Outline A

How To Order

Customization is available upon request.





Outline B





