



QCT40R5

DC~40GHz, 0.5W

Features: * Low VSWR * Broadband Applications:

* Transmitters

* Antennas

* Laboratory Test

* Impedance Matching

Electrical

DC~40GHz Frequency Range: Average Power: 0.5W Impedance: 50Ω

VSWR

Frequency (GHz)	2.92mm	SSMA	SMP	SSMP
DC~18	1.25	1.3	1.2	1.2
DC~26.5	1.25	1.3	1.3	1.3
DC~40	1.25	1.3	1.4	1.5

Mechanical

Connectors: 2.92mm, SSMA, SMP, SSMP

Environmental

-55~+125°C Temperature:

How To Order

QCT40R5-X-Y

X: Frequency in GHz

Y: Connector type

Connector naming rules:

K - 2.92mm male (Outline A)

KF - 2.92mm female (Outline B)

A - SSMA male (Outline C)

AF - SSMA female (Outline D)

P - SMP male (Outline E)

PF - SMP female (Outline F)

G - SSMP male (Outline G)

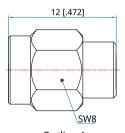
GF - SSMP female (Outline H)

Examples:

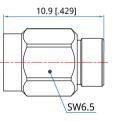
To order a termination, DC-40GHz, 2.92mm male, specify QCT40R5-40-K.

Customization is available upon request.

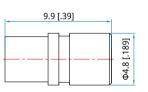
Outline Drawings



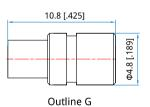
Outline A



Outline C

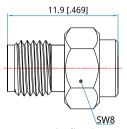


Outline E

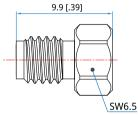


Unit: mm [in]

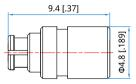
Tolerance: ±0.2mm [±0.008in]



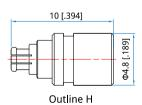
Outline B



Outline D



Outline F







promtim.com

